


### **FY25 BUDGET**

# WINONA

STATE UNIVERSITY Housing and Residence Life

### AGENDA

Optional Fee Mission Living Buildings/ People Funded Funding Sources Expenditures Cost Savings/ Investments Meal plan analysis CPI on Food and Related Costs



### HOUSING FEE IS AN OPTIONAL FEE FOR Students

-Different than other student fees - Funded only by students who CHOOSE to live on campus!

### Our Mission:

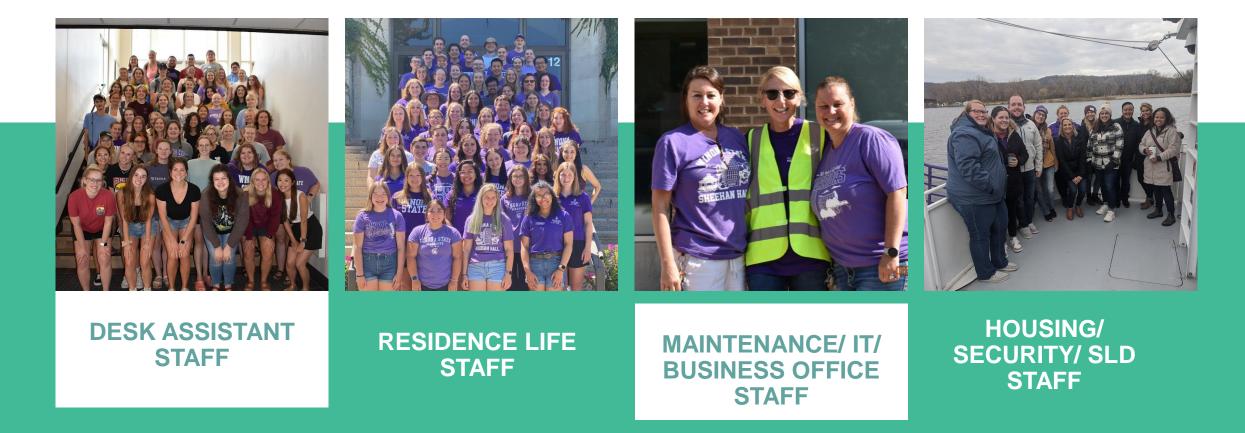
To provide a Welcoming, Inclusive, Safe, & **Engaging living** and learning environment that contributes to student success.



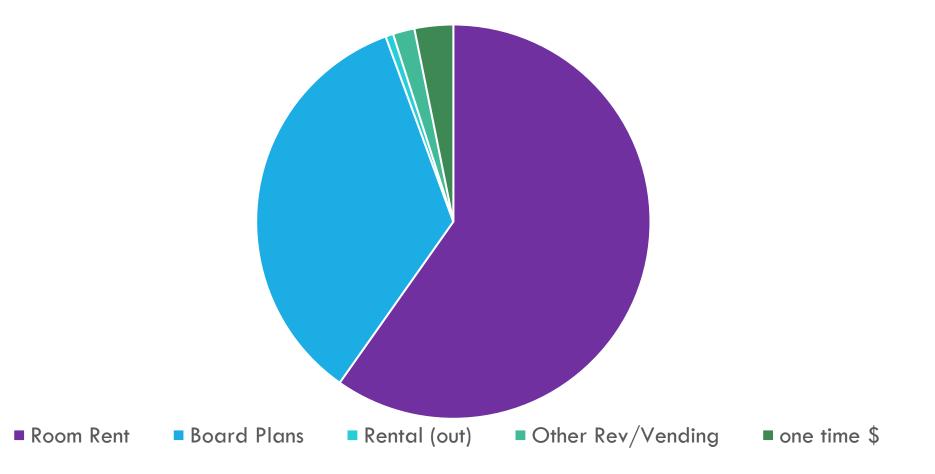
### Buildings Funded by this Budget



### **PEOPLE FUNDED BY THIS BUDGET**







### EXPENSES

Salaries are going up 5.3% Utilities and service contracts are holding steady



#### HOUSING OPERATION/ SLD SUPPORT

- Student salaries: \$295,035
- RA Room/Board: \$459,750
- Professional fringe: \$330,454
- Professional Salaries: \$765,012
- Other Budget: \$73,000 (tech, phones, travel)
- Supplies: \$20,000
- Rent: \$17,000
- Housing Management software: \$36,000
- Other software: 12,000



#### FACILITIES

- Student salaries: \$81,586
- Professional salaries: \$1,113,815M
- Professional fringe: \$550,839
- Service Contracts: \$185,419
- Maintenance operations: \$160,425
- Fuel/ utilities: \$800,000
- Energy project: \$235,822



- Professional salaries: \$185,573
- Professional fringe: \$67,691
- Infrastructure/Wifi: \$387,318
- Security cameras: \$8,000

### **EXPENSES**

#### HALL PROGRAMMING/ STUDENT GOVERNMENT

- RHA: \$9,7000
- Hall Councils: \$9,240
- Programming: \$10,000
- Training: \$30,000
- Hall Budgets/ RA Programming: \$16,200
- NRHH: \$2,500

#### BUSINESS OFFICE/ SECURITY

- Business office support: \$195,270
- Security support: \$86,548

#### **OTHER EXPENSES**

- Cable: \$10,000
- Laundry: \$40,000
- Other Tech: \$12,000
- K/H debt: \$2.1 M
- Scholarships: \$137,149

### **MANAGING EXPENSES**

- Decrease 1-2 position in facilities
- Decrease tech replacement budget
- Department-wide cuts in housing
- Cable Costs lower than anticipated
  Dining Program to be selfsufficient

#### FOOD INFLATION TREND

a meal that cost \$10 in 2018 costs between \$12.81 and \$13.06 today



### LABOR INFLATION TREND

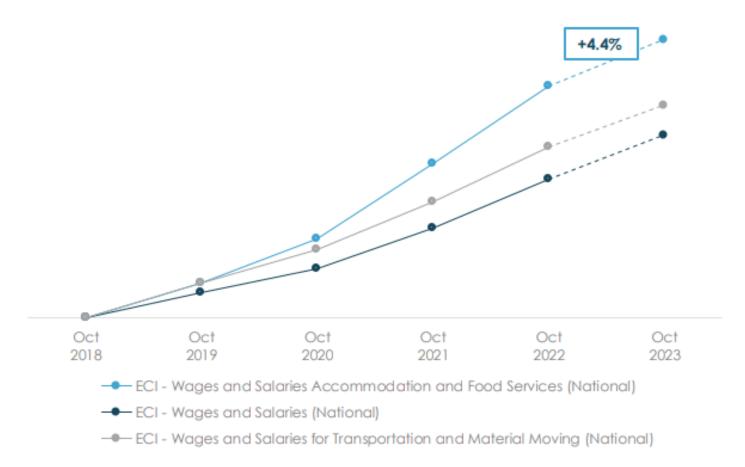
foodservice wages are rising at a faster pace than wages for all industries

#### ECI - ACCOMMODATION & FOOD SERVICES increased by **4.4%** in the last year

#### AND

increased by **33.0**% in the last five years or from **\$500k to \$664k** in terms of total labor spend

> The ECI rate for the foodservice industry is only shared at the National level but is the **best indicator of foodservice wage trends**.





## CHARTWELLS INCREASE OF 4.0%

### INVESTMENTS

- Sheehan Flooring and painting
- Richard's ceilings and doors
- PL showers and painting
- New lounge furniture K/H
- Elevator repairs- Haake
  Fire panel replacement in PL

## Housing

### •0% Change •2<sup>nd</sup> year in a row

Meal Plans •14-2.75%

• Anytime\*-10.67%

 $^{\ast}$  Only because we increased Dining dollars by \$100. Meal plan alone 5.4%

